



Fulfiled!

India's e-commerce retail logistics growth story

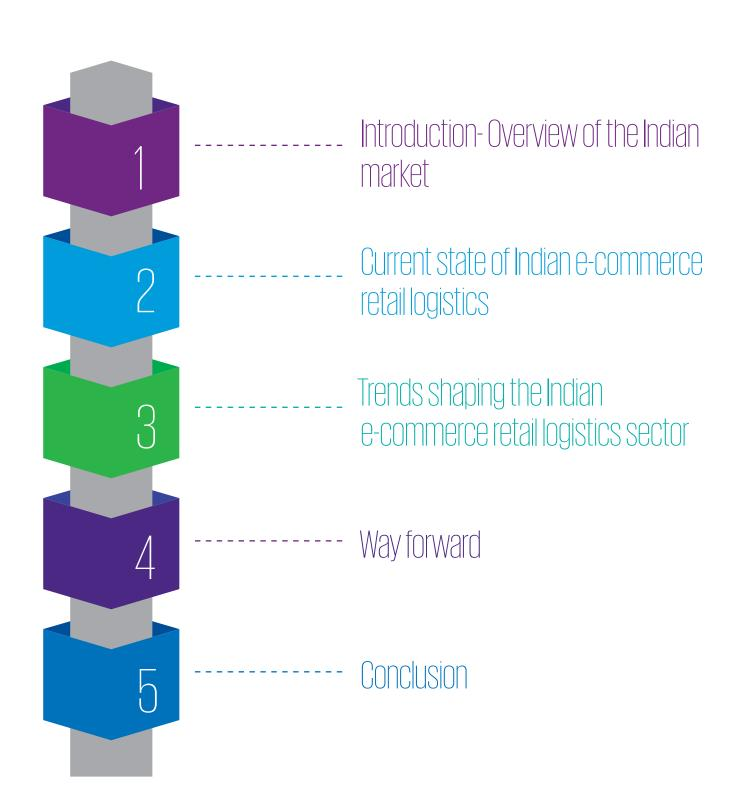


November 2015

KPMG.com/in



Table of contents





ForeWord

India's interest and curiosity in the e-commerce retail logistics is on a rise. The e-commerce retail market is among India's fastest-growing markets and is expected to grow at a CAGR of 52 per cent to touch USD36.7 billion by 2020.¹ This growth continues to be driven by various supply and demand side factors. The increasing penetration of internet and smartphones across the country, increase in the number of urban households, ease of payment and compelling commercials and discounts combined with the convenience, access and variety that online shopping offers, act as market drivers.

E-commerce retail companies continuously work to introduce innovative business models and technology-driven approaches. Convenient payment options, customer-friendly policies, speedy deliveries and easy returns drive customers to online channels. Further, concepts such as 'online and application (app) only' sales, 'by invite only' discounts, special discount coupons, cash-back policies and special online festivals continue to drive customers to shop online.

Retail e-commerce drives significant investment and value for the Indian logistics sector and has emerged as an important segment in this spectrum. Growth in this industry has resulted in the emergence of new service requirements and hence, a new class/section of logistics operators. Several e-commerce retail companies have also invested in building their logistics networks and capability, recognising logistics as a key variable to drive customer experience and reach.

The logistic needs of the industry are evolving rapidly with the changing business requirements. The industry has been witnessing a rapid scale-up in service orientation and complexity with an ever-increasing emphasis on service levels, increased penetration in tier-II and tier-III cities, surged Cash on Delivery (COD) services, geographic penetration and supply chain security requirements. This evolution takes place while coping with the legacy of infrastructure and regulatory woes, which have long hampered logistics efficiency.

Logistics is thus a key enabler for growth of the e-commerce retail sector and is increasingly emerging as a differentiator in terms of customer service and satisfaction. To build-up their scale while sustaining business margins, e-commerce companies and logistics providers need to work in collaboration to drive the industry forward.

Introduction-Overview of the Indian market



Overview of the Indian e-commerce industry

The e-commerce market in India was estimated at USD17.6 billion in 2014. and is expected to grow at a CAGR of 40 per cent to touch USD136 billion by 2020.1

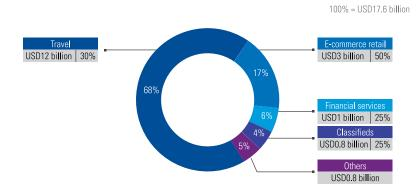
The online travel segment at USD12 billion alone, comprises about 68 per cent of the e-commerce industry in India, including travel and e-ticketing websites. Ticketing accounts for the largest share of the online travel market, with domestic air ticketing driving growth.2

At USD3 billion, e-commerce retailing is the second largest and fastestgrowing segment. This is followed by the financial services and classified segments, job searches and online matrimony which contribute to about 15 per cent of the market by value.



The state-owned Indian Railway Catering and Tourism Corporation (IRCTC) has emerged as one of the largest online sites, with the website itself, attracting about 45 per cent of all visitors to travel websites in India and 19 per cent of the total internet audience.3

Market size and growth by 2020 by category (2014)



Source: "India eCommerce" Accel Partners, 2014: IAMAI-IMRB Net Commerce Report, 2013: "The Rise and Rise of Indian eCommerce, IBEF, Jan 2013; Online and offline classifieds market India 2012, Netscribes, 2012; "eTailing: next big thing in India's retail story,"Technopak, 2012; IAMAI press releases; "eCommerce: Rhetoric, Reality and Opportunity," KPMG in India; Primary interviews; Industry sources; KPMG in India analysis, 2014.

^{01. &}quot;India eCommerce", Accel Partners, 2014; IAMAI-IMRB Net Commerce Report, 2013; "The Rise and Rise of Indian eCommerce", IBEF, Jan 2013; Online and offline classifieds market India 2012, Netscribes, 2012; "eTalliling: next big thing in India's retail story," Technopak, 2012; IAMAI press releases; "eCommerce Rhetoric. Reality and Opportunity," KPMG in India; Primary interviews; Industry sources; KPMG in India analysis, 2014

^{02.} KPMG in India analysis, based on industry observations and discussions, 2015

^{03.} http://www.iamwire.com/2011/11/irctc-face-of-e-ticket-in-india/1862, accessed on 19 November 2015

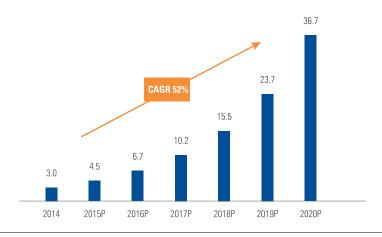
E-commerce retailing in India

The e-commerce retail market is among India's exciting and fastestgrowing markets. It is poised to be worth USD36.7 billion by 2020, from USD3 billion in 2014, growing at a CAGR of approximately 52 per cent4.

This industry has come a long way since its inception and is continuously gaining momentum and value. The

Indian market is driven by factors such as increased penetration of internet and smartphones, focus on advertising, ease of shopping for customers, innovative payment options, deals and discounts and the rapidly changing lifestyle needs.5

India's e-commerce retail market size



Source: KPMG in India analysis, 2015, based on industry observations and sector progress in 2014



The top three to four players in the market currently command over 80 per cent of the market share in the overall domestic e-commerce retailing space.5 Large players are diversified across categories and are building their capabilities to service several of these categories.

In the coming years, the e-commerce retailing industry is expected to witness the consolidation and emergence of few big players. Further, changes in the FDI regulations could also boost the penetration of major players and help them gain higher market share by FY20.

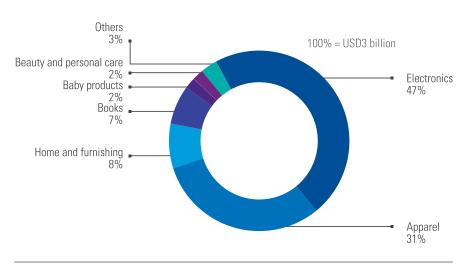
Electronics is currently the largest segment in e-commerce retail, projected to grow at a CAGR of approximately 43 per cent till 2020.4 The share of electronics in online retail is, however, expected to decline with higher growth in other segments such as apparel (CAGR approximately 50 per cent) and home furnishings (CAGR approximately 68 per cent) in the coming next four to five years.5

At present, the e-commerce retailing industry is witnessing approximately 1 to 1.2 million transactions per day, led by categories including apparel (approximately 43 per cent), electronics (approximately 24 per cent), and books (approximately 22 per cent).5

^{04.} KPMG in India analysis, 2015, based on industry observations and sector progress in 2014

^{05.} KPMG in India analysis, based on industry observations and discussions, 2015

E-commerce retail market by value (2014)



Source: KPMG in India analysis, 2015, based on industry observations and sector progress in 2014



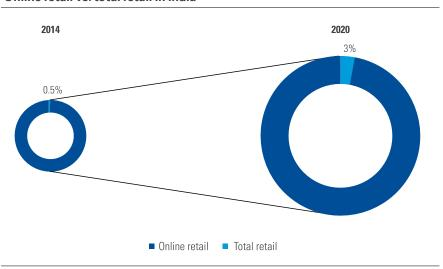
While India has an internet user base second only to China, only 14 per cent of the total internet users shop online in India, as compared to 30 to 35 per cent in Brazil and Russia, and 55 per cent in China.6

Online retail in India as a percentage of total retail

Indian retailers are yet to capitalise upon the power of the online space due to lack of internet penetration, along with a much smaller population of online shoppers and low transaction sizes7.

The penetration of online retail in the total retail market is expected to rise from 0.5 per cent in 2014 to 3 per cent by 2020. Of the total organised retail market, online retail penetration is likely to increase from 6 per cent in 2014 to 14 per cent by 2020, which is comparable to the current penetration of e-commerce in the U.S.

Online retail vs. total retail in India



Source: KPMG in India analysis, 2015, based on industry observations and sector progress in 2014

http://articles.economictimes.indiatimes.com/2015-09-16/news/66604722_1_indian-internet-e-commerce-market-user-base, accessed on 19 November 2015

^{07.} KPMG in India analysis, 2015, based on industry observations and sector progress in 2014

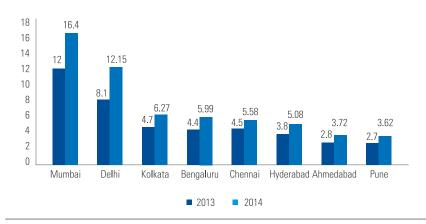
Sector drivers and trends

Increasing online consumer base: Internet penetration is rapidly growing

in India. The total number of web users in the country is over 243

million. The top four metros have a 23 per cent penetration, while the other four metros have gained 11 per cent internet penetration.

Internet users in metro cities in India (in millions)



Source: http://articles.economictimes.indiatimes.com/2014-11-04/news/55757553_1_internet-and-mobile-association-iamaiuser-base, accessed on 19 November 2015

> Despite the growth, only 19 per cent of the total Indian population has access to the internet compared to more than 40 per cent in other peer countries, such as Brazil, Russia and China. Moreover, out of this 19 per cent. only 14 per cent of the population has indulged in online shopping, compared to more than 30 per cent in other peer countries.8 While the numbers are currently low, there is a steady increase in internet and mobile penetration, presenting an attractive opportunity for e-commerce retailers.

Changing lifestyle of the Indian consumer seeking convenience, comfort and variety: Online shopping in metro cities is often associated with ease and convenience, saving time and a hassle-free options. Besides, products are delivered to customers either on the same or the following day of placing an order. For medium to small towns, online shopping stores provide a wide range of domestic and international brands, which may not otherwise be easily accessible. Also, e-commerce retailing sites offer better

deals and discounts round the year, which may not be the case with retail store shopping.

Increase in internet-enabled

devices: The rapid growth in affordable electronic devices to access the internet, including personal computers/laptops, mobile phones (particularly smartphones), internet television and tablets are driving growth for e-commerce retailing in the country. Mobile phones (including smartphones) internet users are likely to grow 2.5 times by 2019, thereby enabling a corresponding growth trend for the online shopping industry in India. More than 50 per cent of the orders for e-commerce retail giants are generated via mobile apps. In terms of traffic, bigger e-commerce retail companies draw as high as 50 to 70 per cent of their total traffic through mobile.9

In the coming years, potentially 40 million shoppers in the age group of 19 to 24 years are expected to spend time and money online. 10 This trend is rapidly aligning with e-commerce retailing, to facilitate the sector's growth.

^{08.} KPMG in India analysis, 2015, based on industry observations and sector progress in 2014

[#]shooting for the stars, FICCI-KPMG in India report on Media and Entertainment, 2015

http://www.consumerconexion.org/pdf/ACQ_OCTOBER_ISSUE.pdf, accessed on 19 November, 2015

Role of logistics in e-commerce retail

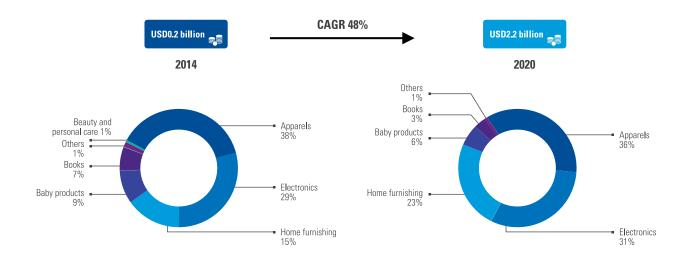
Logistics is a key enabler for growth of the e-commerce retail industry and is increasingly emerging as a differentiator in terms of customer service and satisfaction. Logistics in e-commerce retail is evolving with growing business requirements, and is acting as an important lever for business growth. The logistics sector specific to e-commerce retailing in India was valued at USD0.2 billion in 2014 and is projected to witness a CAGR of ~48 per cent in the up coming five years to reach USD2.2 billion by 202011.

While many e-commerce retailers have partnered with logistic service providers to fulfil their business requirements, some players have also invested in building in-house

logistics capabilities. While a large share (as much as 50 per cent) of the e-commerce logistics market is commanded by in-house logistics players, the other 50 per cent is controlled by third-party logistics (3PLs) service providers including traditional Logistics Service Providers (LSPs), e-commerce focussed logistics providers and India Post.11

However, apart from increasing competition and the rising demand from tier-III and remote locations, an addressable market is expected to be about 45 per cent of the total, which could be close to USD1 billion in 2020. Also, the focus is now shifting from standard to specialised deliveries, which requires 3PLs to invest in new capabilities and building infrastructure.11

E-commerce retail logistics market



Logistics as a percentage of e-commerce retail sector in India ~7 per cent

Source: KPMG in India analysis, 2015, based on industry observations and sector progress in 2014

^{11.} KPMG in India analysis, based on industry observations and discussions, 2015

Current state of Indian e-commerce retail logistics



Overview of e-commerce retail logistics

Products bought online undergo a range of processes before they finally reach the end customers. These processes have been outlined below:

First mile logistics: This involves picking up of goods from the sellers and transporting it to the e-commerce retailers fulfilment centre or directly to the mother warehouse, depending on the type of fulfilment model i.e. inventory-led or marketplace.

In the inventory-led model, products are sent to the fulfilment centre without packaging/labelling whereas in the marketplace model, products are completely packed and sent to the warehouse for storage. After the stock arrives at the fulfilment centre, a physical check is carried out against the Advance ship notice (ASN)/transport challan, followed by a quality check, before the product is put away on the racks. The inventory is updated in the Warehouse Management System (WMS) and a stock report is generated.

In the marketplace model, products are checked against the arrival list sent from the seller and stored in the mother warehouse, before the products are sent for the last mile delivery.

Fulfilment: Post first mile logistics, its fulfilment, which involves picking and packaging of products once an order is placed on the website. After the order is placed, a pick list is generated and the product is picked and accordingly updated into the system. Then, the products are packed, labeled and moved to the mother warehouse, from where they are sent for last mile delivery.

Processing/sorting: After fulfilment, the products are sorted based on the delivery location at the processing centre of 3PLs and are connected further in the supply chain through linehaul depending upon the final delivery location.

Line-haul: This stage involves connecting the main supply centre with the main demand centre, via land or air depending on the transit time and cost matrix.

Airline haul is three to four times costlier than surface line-haul, however it has a lower transit time¹. Recently 3PLs started off surface express movements for dedicated movement between two points, with shorter transit times than the normal surface line-haul movement.

Long distance line haul (more than 500 km) comprised 100 per cent by air earlier, the share of surface line haul in the long distance line haul has been increasing. Short distance line haul (less than 500 km) are predominantly done by surface with airline haul forming around five to 10 per cent of the short distance line haul.

Last mile logistics: This phase involves the dispatch and shipping of products from the mother hubs and to the delivery hubs, from where they are shipped out to the customers.

This leg of the entire logistics chain is dependent on manpower and infrastructure in terms of the number of delivery hubs, delivery vans and bikes. Most of the 3PLs face difficulty in maintaining their manpower due to high attrition rate and therefore, face challenges in reliable deliveries.

Returns: Another important aspect of e-commerce retail is higher returns, which can be customer initiated or due to a logistics failure. The returned goods are cycled back into the inventory, restocked and relisted. These can however lead to complications like refund, exchange and replacement, which increases the overall cost of the supply chain. E-commerce retailers are introducing innovative mechanisms to reduce returns such as size-recommendation features to help shoppers make informed choices, reconfirmation via an email as well as an option of cancelling the order before the shipment is processed.

Returns comprise about 15 to 20 per cent of forward shipments; four to six per cent being attributed to logistics failure. 1 The rest are customer initiated returns, either before or after the delivery.

The returns of delivery could be an expensive affair for an e-commerce retailer, as it pushes up the average cost of delivery by nearly 50 per cent due to two-way courier charges. The return charges are usually INR35 to 50 higher than forward logistics.1

^{01.} KPMG in India analysis, based on industry observations and discussions, 2015

Cash on Delivery (COD): The adoption of electronic payments as well as credit card penetration is low in India as compared to global averages.² This has led to the adoption of COD services to increase the number of transactions and acquire first-time customers rapidly. This also gives the consumer the choice to 'touch and feel' the product before paying for it. This option is expected to remain a prominent mode of payment and could hold as much as 60 to 70 per cent share in total shipments going forward, with the growth of e-commerce retail in tier-II and tier-III cities2.

However, COD adds to the complexity of cash handling and leakages. The current remittance cycle of once in two weeks is seeing a shift towards a 48-hour remittance. On-time COD remittance is crucial to reduce the lockup of working capital. Usually, COD is a chargeable service and the charges can range from a fixed amount of INR21 to 35, to a 1.5 to two per cent of the product value².



E-commerce retail returns are as high as 20 per cent. Though COD has helped e-commerce retailing grow, the chances of returns are higher in categories with higher number of COD orders.2

Overview of the e-commerce retail supply chain



Source: KPMG in India analysis, based on industry observations and discussions, 2015

^{02.} KPMG in India analysis, based on industry observations and discussions, 2015

Cost structure: E-commerce retail linked logistics

The logistics cost for e-commerce retailers can be split across the components of consolidation, sorting, line-haul and last mile delivery (this comprises a major chunk of the fulfilment costs). Return charges are additional to forward charges and therefore, may be in the range of 1.5 to two times of the forward charges³. Logistics cost are further a function of being local, regional or national deliveries. These cost functions may however vary by scale and the use of technology.

Further, a high percentage of returns (as high as 15 to 20 per cent) in the industry, and other incidental expenses such as misrouting and lost shipments add to the logistics costs.3

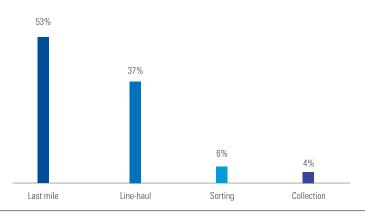
Also, other special deliveries such as time-bound and slotted delivery commitments along with the prevalence of the COD model increase the logistics costs.

Generally, all the standard delivery costs including COD and returns are borne by the e-commerce retailers. However, the cost for special deliveries or value-added services are borne by the customers.



Logistics cost as a percentage of revenue for e-commerce retailers may vary from five to 15 per cent depending on the category of products being offered.3

Components of logistics cost



Source: https://mettl.com/resources/media/IndiaInternet_Time_to_login.pdf?33.0.6, accessed on 19 November 2015 03. KPMG in India analysis, based on industry observations and discussions, 2015

E-commerce retail logistics: Business models

With the rapidly rising scale of operations, e-commerce retailing players have been strategically opting for viable operating models depending on the nature of products and operations.

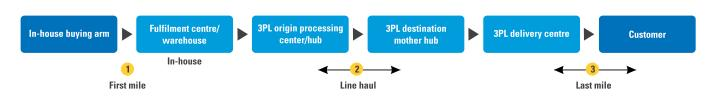
Broadly categorised, there are three kinds of models prevalent among e-commerce retailers:

Inventory-led - Inventory is purchased by the in-house buying arm of an e-commerce retailer and stored by them in their fulfilment centres. This model is becoming less prevalent because it is capital intensive and allows less scalability. However, it provides additional control on quality checks.

Under this model, the inventory is owned and maintained by online retailers. The model helps ensure better quality control and service level for the customers, since the online retailers have control and visibility on almost all the processes, from inventory management order till its fulfilment.

While this is a capital intensive model, with high overheads and substantial inventory risks, it is nonetheless helpful in creating trust and service credibility among users, leading to a better brand value and recall. This model is more popular for fast-moving, low-value multi range products.

Inventory-led model



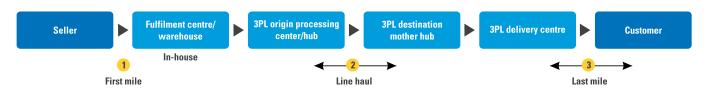
Source: KPMG in India analysis, based on industry observations and discussions, 2015

Fulfiled by an e-commerce retailer-

This is a variant of the inventory-led model, wherein inventory is not purchased by e-commerce retailer; rather it is purchased by the sellers

and stored in the fulfilment centres of e-commerce retailers. Quality checks, packaging and labelling are carried out by e-commerce retailers.

Fulfiled by e-commerce retailer



Source: KPMG in India analysis, based on industry observations and discussions, 2015

The marketplace model has two variants - storage/warehousing by an e-commerce retailer and drop ship. In the marketplace model, inventory is not stored by an e-commerce retailer. Packaging and quality checks are

carried out by the sellers, and the items are then sent for storage in the mother warehouse of the e-commerce retailer, or directly shipped to the customers from the sellers' warehouses.



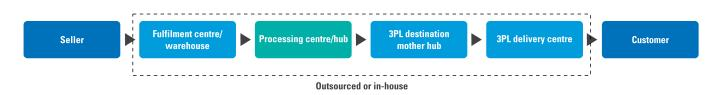
The marketplace model is being adopted for highvalue products, while the inventory model is adopted for relatively lower-value, fast-moving products.4

Drop ship



Source: KPMG in India analysis, based on industry observations and discussions, 2015

Marketplace

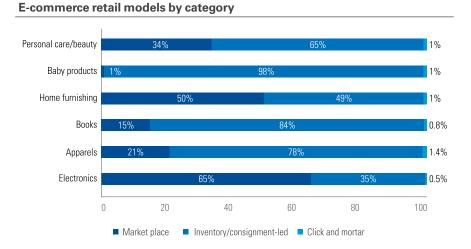


Source: KPMG in India analysis, based on industry observations and discussions, 2015

E-commerce retailing companies, in some of the smaller segments like home furnishing and baby products, own the inventory primarily because these are still considered to be slow growth categories on the internet, and as a result have limited sellers/ merchants focussing on them.

The click and mortar share is relatively smaller across categories primarily because these companies strategically plan to capitalise on the marketing

efforts of established players, and limit their expenses to publicise their own website/shopping pages.





Currently, 75 to 80 per cent of e-commerce retail deliveries take place within 7 to 15 days, while express and holiday deliveries comprise of only 20 to 25 per cent of the deliveries.5

Source: KPMG in India analysis, 2015, based on industry observations and sector progress in 2014

Delivery services in e-commerce retail: Express and holiday deliveries

Logistics service providers offer a variety of delivery options in terms of a delivery time window. These include express deliveries — time-definite deliveries, same-day delivery, next-day delivery and holiday deliveries.

With the evolution of customer needs, the demand for occasion-led gifting and last-minute shopping have increased, leading to the emergence of same-day/ next-day deliveries.

Express deliveries help in building customer confidence and bridge the time gap between the offline and online buying experience; thus leading to higher number of repeat customers. These fall under premium services and are chargeable to customers, making it an attractive category for LSPs.



E-commerce retail logistics: Sector landscape

The e-commerce retail logistics sector in India is evolving, with three distinct 3PL categories serving the sector captive logistics arms, traditional logistics service providers and e-commerce retail focussed logistics service providers.

Some big e-commerce retailers have set-up their in-house logistics arms while others have made strategic investments in e-commerce logistics companies. In-house logistics arms help e-commerce retailers to run the logistics as per their business requirements, thus providing better control on the complete supply chain and resulting in better performance and customer experience.

The three categories of players are described as follows:

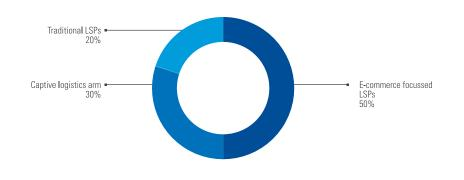
Captive logistics arms: The captive arms of e-commerce retailers are assured of large captive volumes and some have also opened up to service other e-commerce retailers. They have a first-hand understanding of the sector requirements and have evolved their

processes, IT systems and people practices to meet the requirements of the sector.

Traditional logistics service providers: These 3PLs have forayed into deliveries for the e-commerce retail sector. These LSPs have an advantage due to their established network and reach, along with their experience and expertise in providing logistics services pan-India.

E-commerce retail focussed logistics service providers: In view of the rapid growth in the e-commerce retail sector, dedicated LSPs for e-commerce retail have been established over the past three to four years, and have been able to capture approximately 50 per cent of the sector. This has primarily been due to better service, investment in technology infrastructure, wider range of product offerings, competitive pricing and their ability to reimburse cash quickly.

Share of LSPs in e-commerce logistics



Source: KPMG in India analysis, based on industry observations and discussions, 2015

Now, 3PLs are coming up with innovative logistics models such as outsourcing last mile deliveries to hyperlocal e-commerce logistics providers. There is also a growing trend of managing special services such as time-bound deliveries, card swipe at delivery and other in-house value added services, while outsourcing the standard deliveries to the 3PLs.

With the growing demand from customers and the need to attain a competitive advantage, quantum specialised services may increase in the near future, which could result in outsourcing of these services to the 3PLs as well.

Selection criteria for a logistics service provider

Reach is the primary step of filtration used by e-commerce retail companies in India. Currently, many logistics companies have an average reach of 4,000-5,000 pin codes, out of the 26,000 pin codes in India. A large number of logistics companies are well penetrated in the metro and tier-I cities; however, their reach is limited to smaller cities and rural areas.6

Value-added service offerings like COD, open and buy are critical in certain deliveries and is generally the next step in shortlisting the logistics providers. A few logistics companies offer this service in locations where they have their own branch and are not dependent on franchisees. These offerings are critical especially for segments like apparel and electronics. Beyond the

cost of COD offerings, e-commerce retail companies also select a logistics partner that offers a quicker cash remittance cycle.

Along with the reach and spread of operations, the cost of delivery, discounts offered and the cost of valueadded services also play a major role in selection of a LSP. Players serving the same locations at competitive rates due to higher scale of operations could be preferred by both e-commerce retailers and vendors.

E-commerce retailers also use certain performance parameters like 'on time delivery', 'returns percentage', 'deliveries per million', 'success rates', etc. to profile and rank logistics partners. The service quality of partners is measured by conducting random customer surveys and accounting of complaint rates.

^{06.} KPMG in India analysis, based on industry observations and discussions, 2015

Trends shaping the Indian e-commerce retail logistics sector



Technology in e-commerce

The boom in the Indian e-commerce sector could be attributed to the enhanced use of technology, which has helped improve e-commerce in areas across the supply chain, inventory management, improved customer experience and loss prevention. From an increased usage of mobiles and tablets, the availability of COD services, superior technology platforms, inventory tracking and automated fulfilment centres, etc. have all been driving growth in this sector.

The increased penetration of internet services and faster internet services like 3G and 4G have contributed to the ease of selling and buying/purchasing products online. The use of digital marketing including mailers, digital billboards, mobile messaging and e-mails also help to target specific potential customers with special offers. Online advertisements and electronic word-of-mouth via social networking sites further entice people to buy products. For instance, certain mobile companies exclusively sell via websites and mobile applications.

More than 50 per cent of the orders for e-commerce retail giants are generated via mobile applications¹. In this context, the COD option has been instrumental

in driving retail e-commerce growth in a developing market like India, with low penetration of debit or credit cards or even bank accounts to make online purchases¹. Features such as 'online only discounts', online coupons and free shipping facilities could further help in expansion of this sector. The growth in e-commerce along with low credit and debit card penetration has also led to an increased usage of mobile wallets in the country. One of the largest player in the mobile wallets market in India has more than 104 million users who carry out over 75 million transactions per month².

Application Programme Interface (API) integration of e-commerce retailers' system with the 3PLs system: The success of the e-commerce retail business is dependent on the speed of the supply chain. Data transfer for 3PLs is currently manual via e-mails, with little to no integration in the supply chain. In the near future, we can expect to witness an increase in usage of API and system integration between the e-commerce retailer and 3PL for real-time and an uninterrupted exchange of data and information, for immediate action and query resolution. This is likely to help improve the visibility of shipments and

also ascertain reasons for delay, in case of any.

Integration of systems in case of a reverse supply chain: Returns management is a key challenge specially with e-commerce retailers providing options of try and buy, and a return policy of seven to 10 days.

No 3PLs currently offer real-time visibility or updates on the status of reverse shipments. Now, 3PLs are moving towards dedicated returns management centres which carry out quality checks, relabelling and handover of cargo for return to warehouses of sellers or e-commerce retailers. The future is expected to witness investment in technology by e-commerce retailers and 3PLs for their reverse logistics supply chain.

Launch of Card Swipe on Delivery:

The sector is expected to move towards Card Swipe on Delivery (CSoD) and Point of Sale (PoS) machines for payments at the customers' end. Transactions on CSoD are expected to also increase due to a higher average selling price of products. This could help in ease of cash management required in case of COD orders and help to drive growth in the sector.

^{01.} KPMG in India analysis, based on industry observations and discussions, 2015

^{02.} Alibaba, Ant Financial invest about \$680 million in Paytm, up stake to 40%, The Economic Times, accessed 6 Nov, 2015

At present, e-commerce retailers opt for superior technology platforms and integrated order management systems for offering automated fulfilment centres. The sector is witnessing a shift with fast-moving mobile and social technologies. E-commerce channels are integrating their customer relationship management software, social media marketing and search engine enhancement practices for better supply chain management.

Shift towards outsourced fulfilment models

The Indian e-commerce retail sector continues to grow and evolve. In its initial years, e-commerce retailers dealt with low product volumes, with limited geographic reach, and hence managing operations in-house was relatively less complex. Higher costs and limited external capability in case of outsourcing fulfilment also drove several e-commerce retailers to manage their fulfilment in-house. However, with an increase in the scale of business and the emergence of mid-tier e-commerce

retailers, the sector seems to be undergoing a modular shift toward outsourcing the fulfilment process.

A shift to the marketplace model and convenience to vendors are expected to drive the demand for outsourced fulfilment centres. Category-specific focus and concerns further drive e-commerce retailers towards outsourcing fulfilment.

Further, large e-commerce retailers could manage their own fulfilment, but players who need the last mile fulfilment, such as in case of furniture, need to look at external fulfilment as they require hubs for the same near their markets.

Sustained growth in the e-commerce retailing sector in India is expected to drive the requirement for higher warehousing space. Beyond a certain scale, e-commerce retailers may find it difficult to manage multiple warehouses and move towards outsourcing. Below are the key drivers which help move/ enable outsourced fulfilment centres.

Key growth drivers to outsourced fulfilment centres



Rising customer service requirements

Growing customer demands for better service, next-day or same-day delivery, better order tracking services and customer service centres could be better managed through specialised e-fulfilment centres.

Platform for midtier e-commerce retailers

multiple small ee-fulfilment centres.

Vendor-related issues

An outsourced fulfilment centre can efficiently manage growing number of orders and multiple ecommerce retailers, which might be difficult for the vendors to singlehandedly manage. Outsourcing also reduces the hassle of first mile logistics management along with other inventory

Penetration of the marketplace model

in the marketplace model could require vendors to store inventory, as ecommerce retailers might no longer have inventory storage and management. Vendors therefore would require e-fulfilment centres for managing

Cost of outsourcing fulfillment

Cost of outsourcing fulfilment is less as compared to managing it in-house, specially in tier II cities. The investments and operating expense for operating a dedicated facility might be high for an e-commerce retailer, while a 3PL operator may achieve economies of scale by consolidating volumes from several players.

Increased outsourcing of logistics functions

Logistic service providers in e-commerce retail industry are coming up with innovative logistic models such as outsourcing last mile deliveries to hyperlocal e-commerce logistic service providers.

There is also an increasing trend of e-commerce retailers managing special services such as time-bound deliveries, card swipe at delivery and other value-added services in-house, while outsourcing the standard deliveries to 3PLs.

However, with the growing demand from customers and the need to attain a competitive advantage, specialised services might increase in the near future and thereby, result in outsourcing these services to 3PLs as well.

Regulatory environment for e-commerce retail

The regulatory environment for e-commerce retail sector in India is currently evolving.

In terms of Foreign Direct Investment (FDI) policies, 100 per cent FDI is allowed under the automatic route in Business-to-Business (B2B) e-commerce activities, which refers to buying and selling by a company through an e-commerce platform.³ Such companies would engage only in B2B e-commerce and not in retail trading.

FDI, until recently, was prohibited in Business-to-Consumer (B2C) e-commerce segment.3 However, in a press note4 (issued on 10 November 2015), the Department of Industrial Policy and Promotion (DIPP), Ministry of Commerce and Industry, has permitted companies with foreign investment engaged in Single Brand Retail Trading (SBRT) activities to undertake B2C sales

through e-commerce upon satisfaction of prescribed conditions. These conditions are similar to the conditions prescribed under SBRT through physical stores, including the rule of 30 per cent local sourcing for FDI beyond 51 per cent. Further, sourcing norms have been liberalised for 'state of art' and 'cutting edge technology' under the SBRT route subject to government's approval. These changes to the FDI policy on SBRT shall be effective on the issuance of the press note by DIPP. We expect these conditions to be reiterated in the formal press note to be issued by the Government of India on this issue.

It is important to note here that the press note on November 10, 2015, provides that Indian brands are equally eligible for undertaking SBRT. It has also been provided that certain conditions of the FDI policy, such as products to be sold under the same brand internationally and investment by nonresident entity/entities as brand owner or under legally tenable agreement with the brand owner, will not be made applicable in case of FDI in Indian brands. The press note also provides that Indian brands should be owned and controlled by resident Indian citizens and/or companies, which are owned and controlled by resident Indian citizens.

In terms of taxation, the excise tax is levied at the central level, while sales tax at the state levels, along with octroi/ entry taxes in select jurisdictions. The rules governing sales tax for commercial and e-commerce retail shipments also vary across regions with regards to the required forms, their validity, exemption levels, etc. The Goods and Services Tax (GST) is however expected to alleviate these concerns.

A favourable regulatory environment would be key to unleash the potential of e-commerce. The implementation and roll-out of GST could simplify tax and

jurisdictional laws for e-commerce. The real and perceived benefits of allowing FDI in the Indian retail sector such as efficiency in operations, creation of jobs, investments in the back-end infrastructure and its overall contribution to economy also holds true for the e-commerce sector. In the unorganised retail sector in India, e-commerce is not a threat, considering factors such as a minimal product category overlap, the perishable nature of goods sold at grocery stores, small transaction size for such goods and different target consumer profiles.

The much-needed capital infusion. however, needs to be facilitated either by further relaxing the existing FDI norms applicable to multi brand retail trading through e-commerce or by encouraging domestic sources of funding. The establishment of a well-administered yet supportive FDI framework requires key considerations around the list of product categories that could be sold by e-commerce entities, the modus operandi for sourcing of products, treatment of strategic and financial investments, high/low cap on investment and the mandatory investment in back-end infrastructure.



^{03. &}quot;Govt turns down FDI in retail e-commerce", Business Standard, accessed 5 Nov 2015

^{04.} Consolidated FDI Policy effective from April 05, 2013, Department of Industrial Policy & Promotion

The government, regulatory agencies, logistics service providers, payment processing gateways, other supporting parties and e-commerce players are beginning to step-up and address these challenges. We expect the introduction of GST as a positive step towards simplifying the tax structure on the sales of goods and services. The varied interpretation of intricate tax norms and complex inter-state taxation rules make e-commerce operations difficult to manage and to stay compliant to the Indian Tax Code. The government should study the taxation and jurisdictional laws to address the multijurisdictional nature of e-commerce transactions. Additionally, clarity around the interpretation of the tax laws for transactions involving information products needs to be provided.6

The much-needed capital infusion, however, needs to be facilitated either by relaxing the existing FDI norms applicable to inventorybased consumer e-commerce or by encouraging domestic sources of funding. The establishment of a well-administered yet supportive FDI framework requires key considerations around the list of product categories that could be sold by e-commerce entities, the modus operandi for sourcing of products, treatment of strategic and financial investments, the high/low cap on investment and the mandatory investment in back-end infrastructure.



The market potential for fulfilment centres is estimated to increase from about USD34 million in FY14 to approximately USD430 million by FY20, depending upon a commodity-wise preference to outsource and vendor preferences.5

^{06.} e-Commerce - Rhetoric, Reality and Opportunity, KPMG - IAMAI Report 2013



^{05.} KPMG in India analysis, based on industry observations and discussions, 2015

Way forward



The e-commerce logistics sector continues to evolve rapidly with changes in the business environment.

With an expansion in reach and service levels. LSPs need to evolve to offer a portfolio of a range of services, as well as consistently innovate to keep pace with the rapidly changing dynamics of the sector.

The sector is expected to witness increased penetration in tier-I and tier-II cities. More than 50 per cent of e-commerce shipments are destined for cities/towns outside the regular metropolis; with focussed local campaigns being undertaken to increase buyers and sellers from smaller cities¹. The increase in purchase through mobile applications is one of the reasons for a shift in the customers' base from metros to tier-I/II cities.

The share of COD transactions by volume currently is between 60 to 70 per cent, but the volume is expected to increase in the future¹. A growing trend towards the marketplace model has also prompted e-commerce retailers to open fulfilment centres near the sellers, with fulfilment centres in tier-I cities. This has led to outsourcing of fulfilment centres to 3PLs who have better presence at these locations.

In terms of mode of transport, air transport has traditionally been the preferred mode for long distance movements. 1 However, it increases the logistics cost per unit. However, with the prevalence of the marketplace model, long distance movements are expected to reduce, thereby leading to express surface movements becoming the preferred choice of transport.

The sector is also expected to witness increased focus on returns management. Some 3PLs operate dedicated returns management centres for end-to-end returns management, including a quality check, relabelling and handover of the cargo for return to the

warehouses of sellers or e-commerce retailers. The sector is thus expected to witness consolidation for better services and profits.

The e-commerce retail sector is also witnessing new kinds of services such as slotted deliveries and evening/ morning deliveries to increase customer satisfaction. This is expected to add more responsibility on 3PLs and hence, they need to step-up their capabilities to provide customers a better service experience.

E-commerce logistic service providers need to keep pace with the changing needs of the business, whether launch of value added services to match growing customer expectations or expanding reach into the semi-urban/ rural areas to enable new customer acquisition. In a nutshell, logistic service providers need to be flexible as per the demands from the customers.



^{01.} KPMG in India analysis, based on industry observations and discussions, 2015

E-commerce logistics: Risks and challenges

Procurement/inventory management

- Absence of a defined process for vendor selection/quality checks
- Price variances across multiple on-boarded vendors for the same product
- Ineffective inventory planning/monitoring of open purchase orders
- Challenges associated with warehousing/monitoring of stock levels.

Customer order management

- Multiple tax rates across geographies compliance of sale invoices to tax laws
- Monitoring delivery related service level agreements/pending orders
- Products sold at higher than maximum retail price/negative margins
- Promotion codes used after expiry/beyond the defined criteria.

Logistics and shipping

- Non-compliance with agreements cash collection/reconciliation/on-time delivery
- Selection of a cost effective and efficient third party logistics vendor for select pin codes
- Challenges associated with route planning/consolidation of shipments
- Vendor payments based on shipment.

Returns, replacement and refunds

- Incorrect/delays in processing of customer refunds (online and COD)
- Replacements/refunds processed to customers without a receipt of goods/adequate quality checks
- Absence of a robust process to monitor compensation provided to customers
- Non-monitoring of customers with significant number of returns.

Customer support


- Categorisation of customer complaints and response mechanisms
- Customer dispute resolution
- Monitoring delivery-related service level agreements (customer and seller management)
- Review and monitoring of access controls (order cancellations, refunds, etc.).

Reconciliations

- Goods reconciliations: order quantity vs shipped quantity vs. delivered quantity
- Amount received from payment gateway vs value of prepaid orders vs payment gateway charges
- Purchase order vs invoice vs physical goods
- Logistic vendor invoice vs quantity, weight and area code of deliveries assigned.

Source: KPMG in India analysis, based on industry observations and discussions, 2015





Conclusion



The sustained growth of over 50 per cent in the Indian e-commerce retail sector underlines the need for 'efficient and sustainable logistics operations' for various sizes of e-commerce retailers in India. The growing prominence of the marketplace model and the increasing penetration of e-commerce are likely to alter the way e-commerce logistics functions in India.

A combination of delivery speed, upgraded warehousing infrastructure, better service capabilities, technological advancements and innovations could be some of the must haves for the e-commerce LSPs in the longer run.

The growth in e-commerce in coming times shall be driven by rural and tier II III cites. These cities are expected to account for approximately 55 per cent of the orders¹. E-commerce retailers are expected to continue to shift towards the marketplace model, with multiple merchants across categories from various parts of the country. Warehouses are being planned across the country to serve a dispersed set of vendors and customers. This decentralisation of demand and supply could also help improve the market share of surface movement.

Technology and logistics are key to the success of e-commerce businesses. Unlike other sectors where logistics is a support function, logistics here enables growth in e-commerce retail with respect to strategy and execution.

Time-definite deliveries including sameday and next-day deliveries as well as delivery with in a particular time window could continue to gain prominence in the future. The service reliability for these segments is expected to remain critical for the success of e-commerce retailers and logistics providers. The ability to handle cash for COD transactions and timely cash remittance could be imperative for servicing the sector.

The increasing network of e-commercefocussed retail logistics providers and increasing emphasis of full-fledged LSPs on the e-commerce retail sector are expected to lead to intensified competition in the market, putting pressure on costs and margins. The concept of captive logistics arms might be hived off since it is not a core business for e-commerce retailers. Also, while the e-commerce logistics sector is expanding at a rapid level, it might be difficult to scale the logistics infrastructure and capabilities at a corresponding pace; thus leading to an increase in outsourcing as opposed to building in-house services.

In the short-term, specialised services such as time bound deliveries, card

swipe at delivery and other value added services could be managed in-house, while standard deliveries could be outsourced to 3PLs. However, in the long-term, with an increase in specialised services, these could also be outsourced to 3PL providers.

The government's plan to implement GST is a positive step toward simplifying the tax structure on sale of goods and services. The government would require to study the taxation and jurisdictional laws to address the multi jurisdictional nature of e-commerce transactions and provide a clarity on tax laws for transactions involving information products.

The emerging trend of outsourcing e-commerce retail fulfilment centres to logistics providers could depend on a commodity-wise preference to outsource and vendor preferences. The scale of operations could play an important role in maintaining cost efficiency, and at the same time addressing delivery-related challenges for e-commerce retailers. Henceforth, logistics providers could expand strategically and functionally to capture the opportunities emerging out of an e-commerce proposition.

Acknowledgement

The report has been authored by Kirtika Doger and Prahlad Tanwar at KPMG in India, with inputs from Anujesh Singh. The report draws significant inspiration from the industry knowledge of various core teams at KPMG in India and our prior engagement experience.

We would also like to extend a special thanks to the brand management and marketing compliance at KPMG and CII for their guidance and support.

^{01.} KPMG in India analysis, based on industry observations and discussions, 2015

Contact us

Nitin Atroley

Partner and Head

Sales and Markets **T:** +91 124 307 4887 E: nitinatroley@kpmg.com

Jaideep Ghosh

Partner and Head

Transport, Leisure and Sports **T:** +91 124 307 4152 E: jaideepghosh@kpmg.com

Prahlad Tanwar

Director

Transport and Logistics **T:** +91 22 3091 3417 E: prahladtanwar@kpmg.com

KPMG.com/in

Follow us on: kpmg.com/in/socialmedia













Download the KPMG India application from:





The information contained herein is of a general nature and is not intended to address the circumstances of any particular individual or entity. Although we endeavour to provide accurate and timely information, there can be no guarantee that such information is accurate as of the date it is received or that it will continue to be accurate in the future. No one should act on such information without appropriate professional advice after a thorough examination of the particular situation.

© 2015 KPMG, an Indian Registered Partnership and a member firm of the KPMG network of independent member firms affiliated with KPMG International Cooperative ('KPMG International'), a Swiss

The KPMG name and logo are registered trademarks or trademarks of KPMG International

Printed in India. (029_THL1115)